
PLANTERS - PLANET JR










Accurately Meters Hard-To-Handle Seeds

In continuous drill, including tomatoes, onions, sugar beets, cabbage, lettuce, spinach, etc. Special seed plates for multi-row applications are also available.



Row Drills

One-Row, Tractor Mounted The cradle bracket which is standard on all planet Jr. Seeders provides the float you need for accurate planting behind your tractor. Hitches are available to mount to three-point hitches. Cat. 1.



Multi Row

Hitches available with and without vertical adjustments to mount Planet Jr. To rear-angle frame cultivators, and to 2-1/2" and 4"x4" bars.

Attachments



BOK-712 shallow general purpose shoe for planting 0" - 1-1/2" deep. Comes standard on all drills.

-BOK-812 Deep general purpose-shoe for planting 1" to 2-1/2" deep.

BOK-762 Shallow upland shoe for planting 0" to 1-1/2\" deep in hard soils.

BOK-798 Deep upland shoe for planting 1" to 1-1/2" deep in hard soils.

BOK-783 2" wide scatter shoe for planting 0" to 1-1/2" deep.

BOK-769 4" wide scatter shoe for planting 0" to 1-1/2" deep.

B10-039X Narrow brush feed wheel for handling delicate seeds.



Hand seeders feature a cut-off for seed hoppers to prevent drilling seeds in turn-rows. The large 3" x 15" diameter front wheel is easy to push. For top performance, all Planet Jr.s feature a 5 quart capacity hopper, spring-loaded seed coverer, and row marker.



Planet Jr.

Complete Line Of Vegetable Drills, Seeders, Planting Units, Tool Bars and Attachments.

Model B91-92B Vegetable Drill

Floating cradle bracket designed for greater stability. When used with our hitches, the drill will not twist on the tool bar assuring accurate spacing.

Automatic seed shut-off on cradle bracket cuts off the seed flow when the unit is raised. Prevents wasting seeds.


Spring-loaded dirt scrape prevents dirt build-up on press wheel.

Large 3"x15" front wheel with enclosed drive delivers steady power to the seed hopper

Cast press wheel has concave design for good covering. Firms the seed bed, leaving a loose zone directly over the seeds. Seed depth is set easily by a wing nut. No fitted tools are needed.

Floating seed coverer pulls dirt over seeds. The amount of float is adjustable.

Featuring The Floating Cradle Bracket





PLANTERS - PLANET JR

Prices Effective as of 9-23







PLANET JR. VEGETABLE DRILL

PART		WEIGHTL	
NUMBER	DESCRIPTION	LB.	PRICE
B73-09B Row Markers an	Hand Vegetable Drill with 5-quart capacity Hopper, d Handles. Comes with seed plates: (1) P00-5458-M (1) P00-5459-M (1) P00-5460-M Consists of: (1)- B73-09H Handles (1)- B73-09PB Veg. Drill (Less Handles)	48	\$1079.00
B10-039X	Narrow Brush Feed Wheel for small fragile seeds.	0.5	\$35.99
B21-517	Set of 3 Metal Seed Plates. Seed Plate Numbers: P00-5458-M P00-5459-M P00-5460-M	3	\$118.62
B91-92B	Vegetable Drill with 5-quart Hopper, Floating Hitch and Automatic cut-off. (See Page 2 for Mounting Brackets.) Comes with seed plates (1) P00-5458-M (1) P00-5459-M (1) P00-5459-M.	61	\$1079.00
B10-039X	Narrow Brush Feed Wheel for small fragile seeds.	0.5	\$35.99
B21-517	Set of 3 Metal Seed Plates. Seed Plate Numbers: P00-5458-M P00-5459-M P00-5460-M	2	\$118.62



PLANTERS - PLANET JR

Prices Effective	as of 9-23
-------------------------	------------

ices Effective a					_ COLE			
PLANET JR. VEGETABLE DRILL (Continued)								
PART NUMBER	DESCRIPTION			WEIGHTLIST LB.	PRICE			
B96-084X	Wide Brush Feed V	Vheel for small fr	agile seeds.	0.5	\$46.04			
	MOUNTING BRA	CKETS for Vege	etable Drill # B \$	91-92B				
B21-259		table Drill. 2 Hitch np	16	\$150.12				
B21-263	(1		2 Hitch 2 Clamp	22	\$140.40			
	CATEGORY 1, 3-	POINT HITCH	MOUNT					
B21-305A		For tractors with Category 1, 3-Point Hitch. Mounts one Vegetable Drill.		13	\$103.68			
	OPTIONAL VEGETABLE D Vegetable Drill Shoe num							
	DRILL SHOES	<u>WIDTH</u>	<u>DEPTH</u>					
BOK-712 BOK-812 BOK-762 BOK-783 BOK-769	Shallow general purpose shoe Deep general purpose shoe Shallow upland shoe/hard soil 2" scatter shoe 4" scatter shoe	Narrow Narrow Narrow 2" 4"	0 to 1-1/2" 1 to 2-1/2" 0 to 1-1/4" 0 to 1-1/2" 1 to 2-1/2"	1 2 1 1	\$73.40 \$73.40 \$52.36 \$73.40 \$73.40			
	2-1/2" CORNER	MOUNTED TO	OL BAR Opti	on				
012-7050	12" Diameter, Zero Pressure Gauge W with clamps for 2-1/2" Corner Mounted Consists of: (2) B47-121 Wheel, (2) B51-103 Clamp	l Tool bar.),	60	\$681.00			

